PILCHER LONDON

bespoke commercial property consultants

lillie yard studios, lillie yard, london, sw6


for rent / lease terms by arrangement

2,098 sq ft

architecturally designed new industrial chic style building or interest to anyone within the creative world



lillie yard studios, lillie yard, london, sw6





about

this building has been architecturally designed by au architects to create a unique self contained building benefiting from volume, light and design throughout together with a terrace.

amenities include the following:

- * floor to ceiling height of over 6.5m
- * self contained building
- * new air conditioning
- *excellent natural light throughout including skylights
- * roof terrace
- * fully cat 6 cabled
- * fibre in situ
- * capped off services
- * building alarmed

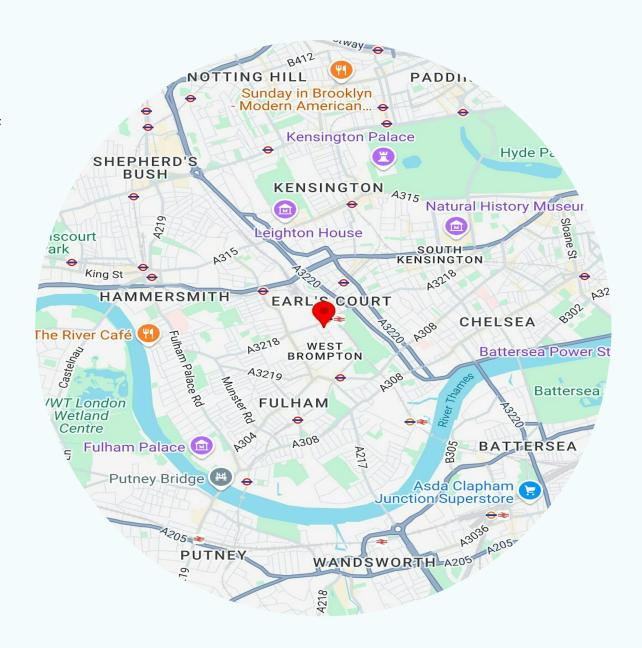
new lease directly from the freeholder

lillie yard studios, lillie yard, london, sw6

location

the building is situated just off the lillie road opposite the new delancey regeneration of the former earls court site

the building is situated a few minutes walk to west brompton station (district line)







lillie yard studios, lillie yard, london, sw6





















accommodation

the accommodation comprises the following areas:

name	sq ft	sq m	availability
ground	1,498	139.17	available
mezzanine	600	55.74	available
total	2,098	194.91	



amenities

- · floor to ceiling height of c 6.5m
- · self contained building
- · new air conditioning
- excellent natural light throughout including skylights
- · roof terrace
- · fully cat 6 cabled
- · fibre in situ
- · building fully alarmed
- · capped off services for kitchen

financials

rent	£95,000 per annum	
service charge	n/a	

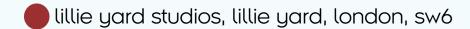
lease

new lease

possession

available immediately







bespoke commercial property consultants









